

	M325C MH	M325C LMH
Cat® 3126B ATAAC Diesel Engine		
Gross power	140 kW/189 hp	151 kW/202 hp
Net power	128 kW/173 hp	140 kW/189 hp
Operating Weight	30 500 to 31 500 kg	35 500 to 37 000 kg
Maximum Reach	14 330/15 650 mm	14 330/15 650 mm
Maximum Height	15 980/17 140 mm	16 600/17 800 mm

M325C MH and M325C LMH Wheeled Material Handlers

The C Series incorporates innovations for improved performance and versatility.

Engine

Cat 3126B ATAAC diesel engine is built for performance, durability, excellent fuel economy, low sound levels and it meets the European Union emission regulations through 2005. This innovative engine features Caterpillar's exclusive Advanced Diesel Engine Management 2000 (ADEMTM-III) electronic control module for advanced troubleshooting and diagnostic capabilities. **pg. 4**

Operator Comfort

The new operator station design maximizes operator comfort and visibility. A new comfort seat with air suspension (optional), ergonomic joysticks, a new soft switch panel and the Multipro monitor are some of the features that help allow the operator to work free of fatigue and so remain attentive to the job in hand. **pg. 6**

Ease of Operation

On the new Multipro monitor panel (WEX Multipro for Wheeled Excavators), a variety of easy-to-read, language-based data is displayed. At all times, the operator can check the machine status allowing for continuous production optimization. pg. 6

Hydraulics

The hydraulic system provides maximum power, efficiency and exceptional controllability leading to high performance in material handling applications. **pg. 5**

Elevated Cab

The M325C MH/LMH is equipped with a Hydraulic Cab Riser to maximize viewing to all sides of the machine. This HCR offers infinitely variable heights up to 2400 mm of additional height. **pg. 8**

SmartBoom™

The M325C MH/LMH can be equipped with the Caterpillar exclusive Smart Boom feature. It eases the operations by smoothening the movements and accelerating return cycle speed. pg. 10

Increased lifting capacity, improved cycle times, and ease of operation lead to increased productivity and lower operating costs.



Booms and Sticks

Material Handling front parts are built for performance and long service life. Caterpillar booms and sticks are large, welded box-section structures with thick, multi-plate fabrications that resist high stress. All booms and sticks are tension relieved, thanks to a heat treatment, to improve structures fatigue strength significantly. Stick options allow you to pick the best match for your material handling job. **pg. 10**

Upper Frame and Counterweight

The heavy-duty upper frame guarantees durability and resistance to handle increased loads and movements generated by the demanding material handling application. A heavier counterweight balances the swing bearing and provides enhanced stability.

Undercarriages

Two different undercarriages with stabilizers provide maximum stability for Material Handling applications. Heavy-duty cylinder protection and box section design help provide excellent durability. Hydraulic hose routing inside the carbody prevents hose damage. An additional toolbox can be mounted between the steps. **pg. 9**

Work Tools

Grapples and generators provide a total solution package to the end user. Built for performance and durability these tools deliver high productivity, long service life, and excellent value. **pg. 11**

Maintenance and Reliability

All daily maintenance points, such as oil level or greasing ports, are accessible from ground level. A centralized greasing port is located on the boom, and allows the operator to grease the front linkage and swing bearing without climbing onto the machine. **pg. 12**

Environmental Considerations

The hydraulic system can be operated with biodegradable oil. Longer filter change intervals and more fuel efficiency also help reduce impact on our environment. pg. 14

Complete Customer Service

Your Cat dealer offers a wide range of services that can be set up under a customer support agreement when you purchase your equipment. The dealer will help you choose a plan that can cover everything from machine and attachment selection to replacement. pg. 15



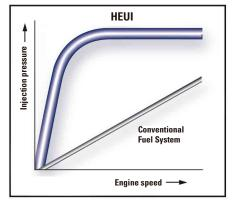
3126B ATAAC Engine

The six-cylinder, HEUI, turbocharged and air-to-air aftercooled engine is built for power, reliability, low maintenance, excellent fuel economy and low emissions.



Powerful performance. The 3126B ATAAC engine delivers, at the rated speed of 1800 rpm, a net power of 128 kW (M325C MH) or 140 kW (M325C LMH), and meets all current worldwide emissions standards.

HEUI Fuel System. In the traditional common rail fuel system, the entire fuel line is under high pressure. With the HEUI system, fuel remains at low pressure until it is injected into the cylinder. Fuel pressure is created hydraulically in response to a signal from the Electronic Control Module (ECM).



Injection pressure in a HEUI fuel system is independent of engine speed.

HEUI controls injection pressure electronically.

This unique capability means the regulation of injection pressure is completely independent of crankshaft speed. Peak injection pressure can be achieved under acceleration and lug conditions, providing better fuel economy, better response and reduced smoke.

Turbocharged and Air-to-air aftercooled.

Turbocharger packs more dense air into the cylinders for more complete combustion and lower emissions improving performance and engine efficiency. These benefits are especially useful at high altitudes. Air-to-air aftercooler reduces smoke and emissions by providing a cooler inlet air for more efficient combustion. This also extends the life of the piston rings and bore.

Three valves. Three valves per cylinder allow for good air flow enhancing fuel efficiency and heat rejection.

Cooling system. The M325C MH/LMH features unique side by side radiators. In order to ease cleaning of water and hydraulic oil radiators, these are separated. Since they are protected by a fine mesh screen and not stacked on each other, cleaning of plugged radiators is much easier and therefore reduces the risk of overheating. While engine coolant radiator fan is run by a belt, the hydraulic oil cooler is driven by an independent hydraulic pump.

Engine oil. Caterpillar engine oil is formulated to optimize engine life and performance and is strongly recommended for use in Cat diesel engines. The engine oil change interval is increased to 500 hours.

Crankshaft. The crankshaft is forged and induction hardened for long-term durability. Seven main journals and eight counterweights are dynamically balanced for smooth operation. The crankshaft is regrindable. Connecting rods can be removed through the tops of the cylinders for servicing.

Factory remanufactured parts. A large choice of factory remanufactured parts and dealer proposed repair options increase machine availability and reduce total repair costs.

Hydraulics

Fast cycle times, increased lift capacity, and superior stability combine to maximize your productivity in any material handling job.

Automatic Engine Control.

Automatic Engine Control (AEC) reduces engine rpm if no operation is performed, maximizing fuel efficiency and reducing sound levels.

Caterpillar's XT-6 ES Hoses.

To meet the critical flexibility and strength demands of wheeled material handler applications, XT-6 ES hoses are installed in the high pressure hydraulic system. XT-6 ES hoses are made of four overlapping insulated wire spiral wraps bonded together for high abrasion resistance, excellent flexibility and easy installation. Hose routings are designed to protect from damage in this way reducing hose failure downtime. O-ring face seal couplings provide positive sealing for reliable and leak-free connections.

Hydraulic Cylinder Snubbers.

The hydraulic cylinder snubbers at the rod end of boom cylinders and both ends of stick cylinders, reduce sound and increase cylinder life, keeping the machine working longer.

Caterpillar Hydraulic Oil. Maximum protection against mechanical and corrosive wear in all hydraulic systems. Its high zinc content reduces wear, and extends pump life. Provided certain requirements are met (e.g. S•O•Ssm analysis every 500 hours), the hydraulic oil change interval is extended from 2000 hours to 4000 hours.



Controllability. The hydraulic system offers precise control of the M325C MH/LMH, reducing operator fatigue, improving operator effectiveness and efficiency, which ultimately results in enhanced performance.

Stick Regeneration Circuit. Stick regeneration circuits increase efficiency and help increase controllability for higher productivity and lower operating costs.


SmartBoom. The unique Cat SmartBoom attachment significantly enhances operator efficiency in applications such as scrap handling and port handling.

Medium Pressure Circuit. The medium pressure rotate circuit is included in the M325C MH/LMH for the use of rotating grapples and clamshells. The rotation of the grapple is activated by an on/off button on the joystick and the open/close function is activated by the right-left movement of the joystick handle allowing for modulated operation.

Hydraulic Generator. The optional generator control circuit allows the installation of a hydraulic generator and a magnet.

All-day operator comfort

The M325C MH and M325C LMH interior layout maximizes operator space, provides exceptional comfort, and reduces operator fatigue.



Ease of Operation

Designed for simple, easy operation, the M325C MH and M325C LMH allow the operator to focus on production.



WEX Multipro. New, compact Multipro enhances viewing while displaying a variety of easy-to-read and understandable information in various languages.

Languages. 14 different languages are available on the M325C MH/LMH monitor.

Pre-start WEX Multipro System. The Pre-start Multipro system alerts the operator of low coolant, engine oil or hydraulic oil levels, before starting the engine. When the engine key remains in the "ON" position for more than 2 seconds, a warning indicator and message are displayed if actual fluid levels are lower than required.

Filter and Oil Change Warnings. The filter and oil change warnings are displayed when the number of hours used reaches the maintenance interval.





Interior Operator Station. The M325C MH/LMH operator work station has low noise levels. The controls have been conveniently placed for easy adjustment and ease of operation. The seat design is ergonomic and adjustable and the ventilation system directs air where it is needed most.

Seat. The new seat for wheeled material handlers with two-tone color design offers adjustable back rest, lumbar support, cushion length and cushion angle. Independently adjustable armrests and pilot controls allow tailored ergonomics to suit operator preference. Optional Comfort seat provides air suspension, seat heating, horizontal suspension and automatic adjustment for the operator's weight to help maximize comfort.

Consoles. Designed for simplicity and functionality, the left side console is tiltable for excellent access to the cab. Stabilizer controls as well as the radio-off switch are located on the left console.

Automatic Climate Control. Fully automatic climate control adjusts temperature and air flow.

Greater Control
Convenience. Each of
the controls is positioned
within easy reach of
the operator. Joysticks
control all implements
and swing functions.
Via the rocker switch,
the operator controls
the oscillating axle,
power modes, parking
brake, automatic engine
speed control, and other
hydraulic functions are in
an easy-to-read environment.

Cab Mounts. The cab shell is attached to the frame with resilient mounts, reducing vibration and sound.

Wipers. Designed to maximize visibility in poor weather conditions. The parallel wiper system covers almost the complete front window without leaving unwiped areas in the immediate line of sight of the operator.

Large Storage Compartment. Located behind the seat, provides sufficient room for a cooling box. An optional cover is available to close off the storage space if preferred.

Easy Access. Conveniently located grab irons and large steps mounted to the undercarriage, together with the tiltable steering column and the tiltable left side console, provide easy access to the cab.



Skylight. A unique large polycarbonate skylight provides excellent upward visibility.

Viewing Area. There is excellent viewing area through wide windows. The lower of the two-piece window can be opened separately for better air ventilation or be slid into the upper window to completely open the front bay. An optional one-piece window is available.

Elevated Cab

Hydraulic cab riser is available to maximize viewing to all sides of the machine.







Hydraulic Cab Riser. The hydraulic cab riser design provides the most suitable solution when high flexibility in cab height is needed. The lift arms on the hydraulic cab riser are box-section designed for greater cab stability. Two heavy-duty hydraulic cylinders provide quick and controlled up and down travel. With the cab in topmost position, the cylinders are retracted to ensure excellent stability. In the event of a hydraulic malfunction, the cab can be lowered using either a lever inside the cab or one on the frame at ground level. The linkage is a parallelogram design, which keeps the cab level in all positions.

- **1 Top Position.** The top position raises the cab by 2400 mm. This provides optimal viewing to all sides in different applications such as scrap handling and port handling. The cab can be positioned at any level between lowest and highest positions.
- **2 Medium Position.** The medium position places the cab forward by 500 mm more than in the travel position, for increased visibility.
- **3 Bottom Position.** The bottom position is used for shipping and travel.

Undercarriage

Undercarriage and axle design provides maximum strength, flexibility and mobility on wheels.



Wheeled undercarriage equipped with 4 dual solid tires and stabilizers.

Tires on M325C MH. It includes 4 dual 12.00-20 solid rubber tires. Optional 11.00-20 air/pneumatic dual tires are also available.

Strong and Stable Undercarriages. The M325C MH/LMH wheeled undercarriages provide maximum rigidity and long service life. This 4 dual/single wheels undercarriage provides the stability needed for Material Handling applications, and is well suited for use with a hydraulic cab riser. The hydraulic lines are routed through the frame, and the cylinders have heavy-duty guards to provide protection from damage.

Heavy Duty Axles. The front axles on the M325C MH and the rear axles on the M325C LMH offer great oscillating and steering angles.

Stabilizers. Recommended for maximum operating stability, the four stabilizers can be individually controlled to level the machine on slopes. The four weld-on stabilizers offer larger cylinders, heavy-duty cylinder guards, optimized kinematics and increased spread.


Tool Box. A large sealed and lockable toolbox is mounted on the undercarriage between the steps on the machine's left side. A second optional toolbox is available for the right side.



Heavy duty wheeled undercarriage equipped with 4 single solid tires and stabilizers.

Tires on M325C LMH. It includes 4 solid single rubber tires (16.00-25). Optional 23.5-R25 air/pneumatic tires are also available.





Boom and Sticks

Improved strength and kinematics help bring higher production and efficiency to material handling jobs.



Material Handling Front Parts. Like all Cat booms and sticks, Caterpillar Material Handling front parts are built for performance and long service life:

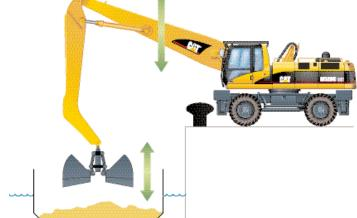
- Finite elements analysis: analyses the design structural stresses and enables optimization of durability and performance.
- Castings and forgings are used at high stress areas such as boom nose, boom foot, boom cylinder and stick foot.
- Internal baffle plates give the structures extra strength and durability to withstand torsional loads.
- Large welded box section structures with thick, multi-plate fabrication are used in high-stress areas.
- M325C LMH boom and sticks are stress relieved, thanks to heat treatment, to maximize material strength and durability while minimizing weight for improved performance.
- The M325C MH/LMH new material handling front parts offer leading side plates to maximize protection of the hydraulic lines. The lines are fitted in between the two side plates offering protection from damage.

Boom and Sticks. The M325C MH/LMH can be equipped with two different material handling configurations to offer the right combination of reach and lifting capacities for all material handling jobs.

The 14 330 mm maximum reach configuration includes the 8850 mm MH boom and a 6000 mm MH stick, whereas the 15 650 mm MH configuration includes the 8850 mm MH boom and a 7420 mm MH stick.

SmartBoom. Unloading barges has become easier thanks to the SmartBoom:

- It avoids excessive force being put on the barge floor, allowing the operator to fully concentrate on production.
- The operations are more productive and efficient due to improved return speed.



Work Tools – Attachments

A variety of grapples and clamshells are available to maximize machine performance in material handling applications.

Cat Orange Peel Grapples. The GSH Orange Peel Grapples are constructed with four or five wear-resistant steel tines and fully replaceable tips for excellent service life. Hydraulic cylinders are enclosed within each tine for maximum protection. Mechanical stops prevent the cylinders from bottoming-out and hydraulic cushioning provides additional protection. The grapple's tines penetrate deep into piles and close tightly to retain maximum payload. The various scrap materials that can be handled and its superior productivity make these grapples ideal work tools in scrap material handling applications.





Clamshell Buckets. The GOS Clamshell buckets are purpose built for loading and unloading different kinds of bulk materials in large quantities. They are designed and built to deliver reliable performance every day in some of the most demanding conditions. Whether it is to handle light material or to tackle heavy weights, these clamshell buckets can do the job.

Work tools have been calculated with machine in stability position; over-the-side and at maximum horizontal reach at approximately 2 meters above ground level. When choosing a work tool please consider work tool application, productivity requirements and durability. Refer to work tool specifications for application recommendations and productivity information. Check with your Cat dealer for more details on specifications, sizes and other work tool types.

Max. material density

Max. material density

Max. material density

3000 kg/m³

1800 kg/m3

1200 kg/m3 Not recommended

Orange Pee (5 tines)
Orange Pee (4 tines)

			M325C MH		M325C LMH	
	Boom length (mm)		m) 8850		8850	
	Sti	ick length (mm)	6000	7420	6000	7420
		0.62 m ³				
		0.70 m ³				
		0.78 m ³				
	GOS-35	1.05 m ³				
		1.26 m ³		Ν		
		1.46 m³		Ν		
Clamakall Buakata Bakandlina		1.67 m³		Ν		Ν
Clamshell Buckets Rehandling		0.97 m ³				
		1.12 m³		Ν		
		1.27 m³		Ν		
	GOS-45	1.58 m ³		N		N
		1.71 m³	N	Ν		Ν
		2.02 m ³	N	Ν		Ν
		2.34 m ³	N	Ν	N	Ν
		0.6 m ³				
	GSH-20	0.8 m ³		Ν		
		1.0 m ³		Ν		
Orange Peel Grapples (5 tines)	GSH-22	0.6 m ³		Ν		Ν
(5 tilles)		0.8 m ³	N	Ν		Ν
		1.0 m ³	N	Ν		Ν
		1.2 m ³	N	Ν		Ν
		0.6 m ³				
	GSH-20	0.8 m ³				
Over to Deal Creation		1.0 m ³		Ν		
Orange Peel Grapples (4 tines)		0.6 m ³		Ν		
(1.00)	CCIL 22	0.8 m ³		Ν		
	GSH-22	1.0 m ³		Ν		Ν
		1.2 m³	N	N		N

Maximum Uptime – Service and Maintenance

Extended service intervals and easy access reduce operating costs.



Extended Service Intervals. M325C MH/LMH service and maintenance intervals have been extended to reduce machine service time, increase machine availability and reduce operating costs. Using S•O•S hydraulic oil change intervals can be extended from 2000 hours to 4000 hours. Engine coolant change intervals are up to 6000 hours when Cat Extended Life Coolant/Anti-Freeze is used.

Easy to Clean Coolers. Flat fins on all coolers reduce clogging and make it easier to remove debris.

Maintenance Level. The design and layout of the M325C MH/LMH was made with the service technician in mind. The fuel water separator, engine oil filter, battery, radiator fluid level, fuel filter, engine oil gauge, hydraulic oil level, air cleaner and pilot system filter are all easily accessible by ascending to the maintenance steps.

Fuel Tank Drain. Located at the bottom of the upper frame, the fuel tank drain with a hose connection allows simple, spill free fluid draining.

Air Filter. Caterpillar Radial Seal air filters do not require tools to service them, thus reducing maintenance time. The air filter features a double-element construction and built-in precleaner for superior cleaning efficiency. When the air cleaner plugs, a warning is displayed on the monitor screen inside the cab.

Capsule Filter. The hydraulic return filter, a capsule filter, is situated inside the hydraulic tank. This filter prevents contaminants from entering the system when hydraulic oil is changed and keeps the operation clean.

Engine Inspection. The engine can be accessed from both the upper walkways and from the top of the upper structure. The engine and pump compartment are separated by a steel wall.

Water Separator. The water separator removes water from fuel even when under pressure and is located in the oil cooler compartment.

Greasing Points. A concentrated remote greasing block on the boom delivers grease to hard-to-reach locations.

Hydraulic Tank Drain. The hydraulic tank drain enables simple, spill-free fluid changes.

Handrails and Steps. Well-sized handrails and steps assist the operator in climbing on and off of the machine.

Diagnostics and Monitoring.

The M325C MH/LMH is equipped with S•O•S sampling ports for the hydraulic system and engine oil. A connection for the Electronic Technician (ET) is conveniently located in the cab.

Anti-Skid "Punched-Star" Plate.

An anti-skid punched-star plate covers the top of the steps and the upper structure to prevent slipping during maintenance.

Caterpillar Braided Harnesses.

Designed and manufactured to resist the most severe conditions. Harnesses are made of large gauge, colored and number-coded wires, with the complete harness being protected by an abrasion resistant braiding. Harnesses are properly routed and securely clamped to ensure their reliability and life.

XT-6 ES Hoses. Premium quality rubber, precision 4-ply wire reinforcement and couplings are all unique features of Cat hoses which deliver top performance and long life. O-Ring face seals provide positive sealing for reliable and leak-free connections.

Caterpillar Batteries. Caterpillar maintenance-free, high output batteries are designed for high cranking power and maximum protection against vibration.

Fuel Filters. Cat high efficiency fuel filters with a Stay-Clean ValveTM feature cellulose/synthetic blend media that remove more than 98 percent of particles that are two microns or larger, increasing fuel injector life.

Electronic Technician (ET).

The electronic engine and machine controllers provide detailed diagnostic possibility for service technicians. The ability to store both active and intermittent indicators simplifies problem diagnosis and reduces total repair time, resulting in improved machine availability and lower operating cost. ET can be used to...

- access data stored in the engine and transmission controls via the Cat Data Link System
- display the status of parameters such as engine speed, gear engaged, control switch position, etc.
- view active and non-active diagnostic codes and clear them after repair
- perform diagnostic tests and calibrations of electro-hydraulic components
- view current configuration and change parameter settings
- flash new Caterpillar software into the Electronic Control Modules
 A customer version of ET is also available for your fleet of Caterpillar equipment. Contact your Caterpillar dealer.



Scheduled Oil Sampling (S.O.S) Analysis.

Caterpillar has specially developed S•O•S to help ensure better performance, longer life and increased customer satisfaction. It is a thorough and reliable early warning system which detects traces of metals, dirt and other contaminants in your engine, axle and hydraulic oil. It can predict potential trouble early, thus avoiding costly failures. Your Caterpillar dealer can give you results and specific recommendations shortly after receiving your sample. Each S•O•S test can provide specific types of diagnosis:

- Oil condition analysis identifies loss of lubricating properties by quantifying combustion products such as soot, sulfur, oxidation and nitrates.
- Wear analysis monitors component wear by detecting, identifying and assessing the amount and type of metal wear elements found in the oil.
- Chemical and physical test detects the physical presence of unwanted fluids (water, fuel, antifreeze).

Lower Operating Costs.

Improvements in operating costs provide a long-term investment.

Fuel Consumption. The new EU Stage II, electronically controlled engine, new Cat HEUI fuel injection system and new ATAAC combine to provide outstanding fuel consumption during both production and traveling. The Automatic Engine Speed Control reduces idle speed when the implements are not active to further improve fuel consumption.

Filter Change Intervals. 2000 hours hydraulic oil and 500 hours engine oil filter change intervals save time and money.

Environmentally Responsible Design

Caterpillar machines not only help you build a better world, they help maintain and preserve the fragile environment.



More Performance. The M325C MH/LMH is designed to provide more performance yet use less fuel than ever before. This means more work done in a day, less fuel consumed and minimal impact on our environment.

Low Exhaust Emissions. The Cat 3126B ATAAC diesel engine is a low emission engine designed to meet EU Stage II Off-Highway and emission regulations.

Ozone Protection. To help protect the earth's ozone layer, the M325C MH/LMH's air conditioning unit uses only R-134a refrigerant which does not contain harmful chlorofluorocarbons (CFC's).

Fewer Leaks and Spills.

Lubricant fillers and drains are designed to minimize spills. Cat O-Ring Face Seals, XT Hose and hydraulic cylinders are all designed to help prevent fluid leaks that can reduce the machine performance and cause harm to the environment.

Biodegradable Hydraulic Oil.

Available as an option, Caterpillar Biodegradable Hydraulic Oil (HEES) is formulated from a fully saturated Hydraulic Environmental with Ester Synthetic base stock and selected additives. It has excellent high-pressure and high-temperature characteristics and is fully compatible with our hydraulic components and allows operation over a broad temperature range. Cat's HEES is fully decomposed by soil or water microorganisms, providing a more environmentally-sound alternative to mineral-based oils. This is available as an attachment.

Complete Customer Support

Cat dealer services help you operate longer with lower costs.

Services. Customer Service is critical today in every business. That's why so many people buy Cat equipment. They know they are getting quality reliability and performance backed-up with the best Customer Service. Your Caterpillar dealer offers a wide range of services that can be set up under a Customer Support Agreement. The dealer will help you choose a plan that can cover the whole machine including work tools, to help you to get the best out of your investment.

Product Support. You will find a solution for your parts requirements at your dealer. Cat dealers utilize a worldwide network to find in-stock parts to minimize downtime. In addition your dealer can offer alternative solutions like Reman, Classic Parts and quality used parts to save money on original Caterpillar components.

Service Capability. Whether in the dealer's fully equipped shop or in the field, you will get highly trained service technicians using the latest technology and tools.

Maintenance. More and more equipment buyers are planning for effective maintenance before buying equipment. Choose from your dealer's wide range of maintenance services at the time you purchase your machine. Repair option programs guarantee the cost of repairs up front. Diagnostic programs such as S•O•S Fluid Analysis and Technical Analysis help you avoid unscheduled repairs.



Selection. Make detailed comparisons of the machines you are considering before you buy. How long do components last? What is the cost of preventive maintenance? Your Cat dealer can give you precise answers to these questions to make sure you operate your machines at the lowest cost.

Purchase. Consider the financing options available as well as day-to-day operating costs. This is also the time to look at dealer services that can be included in the cost of the machine to yield lower equipment and owning and operating costs over the long run.

Operation. Improving operating techniques can boost your profits. Your Cat dealer has training material and ideas to help you increase productivity.

Replacement. Repair, rebuild or replace? Your Cat dealer can help you evaluate the cost involved so you can make the right choice.

Engine

	M325C MH	M325C LMH
Cat 3126B ATAAC diesel er	ngine	
Ratings	1800 rpm	1800 rpm
Gross power	140 kW/189 hp	151 kW/204 hp
Net power		
ISO 9249	128 kW/173 hp	140 kW/189 hp
EEC 80/1269	128 kW/173 hp	140 kW/189 hp
Bore	110 mm	110 mm
Stroke	127 mm	127 mm
Displacement	7.2 liters	7.2 liters
Cylinders	6	6
Maximum torque at 1400 rpr	n 852 Nm	852 Nm

- Meets EU directive 97/68/EC Stage II emission requirements.
- Net power advertised is the power available at the flywheel when the engine is equipped with fan, air cleaner, muffler, and alternator.
- No engine derating is required below 3000 m altitude.

Hydraulic System

Tank capacity	250 liters
System	350 liters
Maximum pressure	
Implements	350 bar
Travel	350 bar
Maximum flow	2 x 235 l/min
Pilot system	
Maximum pressure	41 bar

Transmission

	M325C MH	M325C LMH
Maximum travel speed	20 km/h	18 km/h
Drawbar pull	158.7 kN	158.7 kN

Service Refill Capacities

	Liter
Fuel tank capacity	500
Cooling	30
Engine crankcase	34
Rear axle housing (differential)	19
Front steering axle (differential)	24
Final drive	2.5
Powershift transmission	2.9

Swing Mechanism

Swing speed	10.2 rpm
Swing torque	82.2 kNm
Maximum flow	235 l/min
Maximum pressure	250 bar

Weights

	M325C MH	M325C LMH
Boom	kg	kg
8850 mm	3610	3925
Stick		
6000 mm	1290	1390
7420 mm	1510	1650
Upperframe	8250	8250
Undercarriage	11 080	13 240
Counterweight	5600	7700
Operating weights		
6000 mm stick		
with solid tires	29 800	34 540
with air tires	28 700	33 660
7420 mm stick		
with solid tires	30 000	34 800
with air tires	28 900	33 920

Tires

	M325C MH	M325C LMH
Standard	Dual	Single
Solid Rubber	12.00-20	16.00-25
Optional	Dual	Single
Pneumatic	11.00-20	23.5-R25

Sound

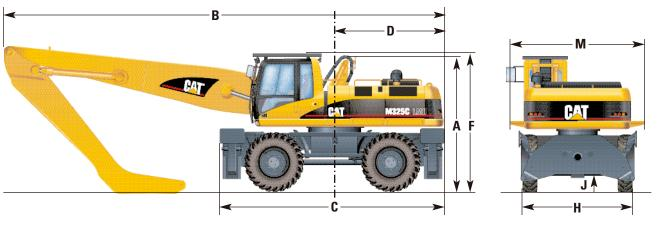
The dynamic exterior sound power level meets EU directive 2000/14/EC.

Cab


Cab/FOGS meets ISO 10262.

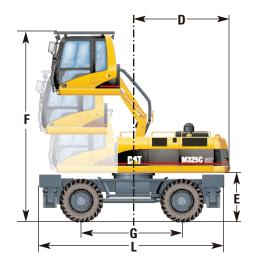
Dimensions

All dimensions are approximate – measured in mm.



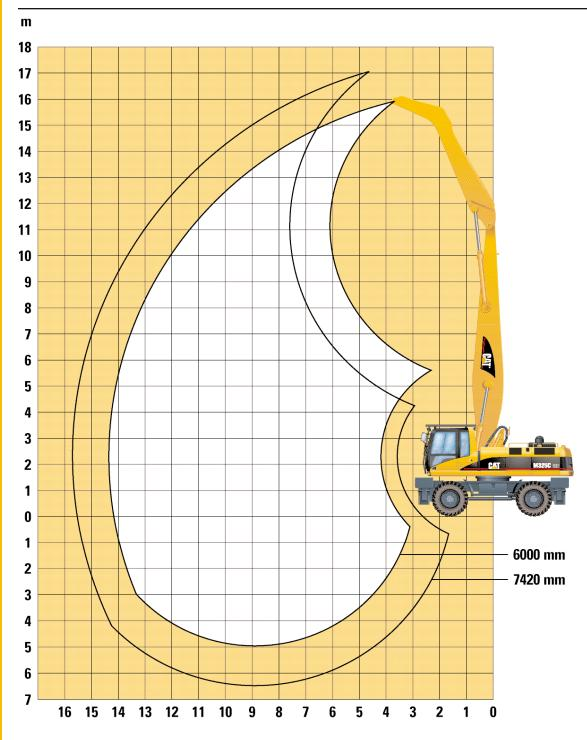
Maximum reach With 6000 mm stick 14 300 14 300 14 300 14 300 15 650 15 650 15 650 15 650 15 650 15 650 15 650 15 650 15 650 15 650 15 650 15 650 15 650 15 650 15 650 15 650 15 650 15 650 15 650 15 650 15 650 15 650 15 650 15 650 15 650 15 650 15 650 15 650 15 650 15 650 15 650 15 650 15 650 15 650 15 650 15 650 15 650 15 650 15 650 15 650 15 650 15 650 15 650 15 650 15 650 15 650 15 650 15 650 15 650 15 650 15 650 15 650 15 650 15 650 15 650 15 650 15 650 15 650 15 650 15 650 15 650 15 650 15 650 15 650 15 650 15 650 15 650 15 650 15 650 15 650 15 650 15 650 15 650 15 650 15 650 15 650 15 650 15 650 15 650 15 650 15 650 15 650 15 650 15 650 15 650 15 650 15 650 15 650 15 650 15 650 15 650 15 650 15 650 15 650 15 650 15 650 15 650 15 650 15 650 15 650 15 650 15 650 15 650 15 650 15 650 15 650 15 650 15 650 15 650 15 650 15 650 15 650 15 650 15 650 15 650 15 650 15 650 15 650 15 650 15 650 15 650 15 650 15 650 15 650 15 650 15 650 15 650 15 650 15 650 15 650 15 650 15 650 15 650 15 650 15 650 15 650 15 650 15 650 15 650 15 650 15 650 15 650 15 650 15 650 15 650 15 650 15 650 15 650 15 650 15 650 15 650 15 650 15 650 15 650 15 650 15 650 15 650 15 650 15 650 15 650 15 650 15 650 15 650 15 650 15 650 15 650 15 650 15 650 15 650 15 650 15 650 15 650 15 650 15 650 15 650 15 650 15 650 15 650 15 650 15 650 15 650 15 650 15 650 15 650 15 650 15 650 15 650 15 650 15 650 15 650 15 650 15 650 15 650 15 650 15 650 15 650 15 650 15 650 15 650 15 650 15 650 15 650 15 650 15 650 15 650 15 650 15 650 15 650 15 650 15 650 15 650 15 650 15 650 15 650 15 650 15 650 15 650 15 650 15 650	_		M325C MH	M325C LMH
Stick length 6000/7420 6000/7420 Maximum reach with 6000 mm stick 14 300 14 300 with 6000 mm stick 15 650 15 650 A Shipping height without stick (at Hydraulic Cab Riser) 3550 3785 with boom and 6000 mm stick 3550 3785 with boom and 7420 mm stick 5096 4750 B Shipping length with boom, without stick 12 160 12 160 with boom and 6000 mm stick 12 126 12 155 with boom and 7420 mm stick 11 780 11 970 C Machine length 5910 6230 D Tail swing radius 3055 3055 E Counterweight ground clearance 1470 1710 F Cab height 3400 3635 with FOG 3530 3765 with Hydraulic Cab Riser without FOG 5805 6045 with Hydraulic Cab Riser and FOG 5935 6175 G Wheel base 3000 3200 H Shipping width 2990 2990 outside tires 29			mm	mm
Maximum reach with 6000 mm stick 14 300 14 300 with 7420 mm stick 15 650 15 650 A Shipping height without stick (at Hydraulic Cab Riser) 3550 3785 with boom and 6000 mm stick 3550 3785 with boom and 6000 mm stick 5096 4750 B Shipping length with boom, without stick 12 160 12 160 with boom and 6000 mm stick 12 126 12 155 with boom and 7420 mm stick 11 780 11 970 C Machine length 5910 6230 D Tail swing radius 3055 3055 E Counterweight ground clearance 1470 1710 F Cab height 3400 3635 with FOG 3530 3765 with Hydraulic Cab Riser without FOG 5805 6045 with Hydraulic Cab Riser and FOG 5935 6175 G Wheel base 3000 3200 H Shipping width 2990 2990 outside stabs 3275 3235 J Ground cl	В	oom length	8850	8850
with 6000 mm stick 14 300 14 300 with 7420 mm stick 15 650 15 650 A Shipping height without stick (at Hydraulic Cab Riser) 3550 3785 with boom and 6000 mm stick with boom and 7420 mm stick 5096 4750 B Shipping length with boom, without stick with boom and 6000 mm stick 12 160 12 160 12 160 with boom and 6000 mm stick with boom and 7420 mm stick 11 780 11 970 6230 D Tail swing radius 3055 3055 3055 E Counterweight ground clearance 1470 1710 1710 F Cab height with FOG with Hydraulic Cab Riser without FOG stop with Hydraulic Cab Riser without FOG stop with Hydraulic Cab Riser and FOG stop with Hydraulic Cab Riser and FOG stop stop outside tires stop outside stabs 3000 stop stop stop stop stop stop stop stop	St	ick length	6000/7420	6000/7420
with 7420 mm stick 15 650 15 650 A Shipping height without stick (at Hydraulic Cab Riser) 3550 3785 with boom and 6000 mm stick with boom and 7420 mm stick 5096 4750 B Shipping length with boom, without stick with boom and 6000 mm stick 12 160 12 160 12 160 with boom and 6000 mm stick with boom and 7420 mm stick 11 780 11 970 1970 1970 1970 1970 1970 1970 1970 1970 1970 1970 1970 1970 1970 1970 1970 1970 1970 1970 1970 1970 1970 1970 1970 1970 1970 1970 1970 1970 1970 1970 1970 1970 1970 1970 1970 1970 1970 1970 1970 1970 1970 1970 1970 1970 1970 1970 1970 1970 1970 1970 1970 1970 1970 1970 1970 1970 1970 1970 1970 1970 1970 1970<	M	aximum reach		
A Shipping height without stick (at Hydraulic Cab Riser) 3550 3785 with boom and 6000 mm stick 3550 3785 with boom and 7420 mm stick 5096 4750 B Shipping length with boom, without stick with boom and 6000 mm stick with boom and 6000 mm stick with boom and 7420 mm stick 12 160 12 160 12 155 with boom and 7420 mm stick 11 780 11 970 C Machine length 5910 6230 D Tail swing radius 3055 3055 E Counterweight ground clearance 1470 1710 F Cab height with FOG with Hydraulic Cab Riser without FOG with Hydraulic Cab Riser without FOG with Hydraulic Cab Riser and FOG 5805 6045 with Hydraulic Cab Riser and FOG 5935 6175 G Wheel base 3000 3200 3200 H Shipping width outside tires outside tires 2990 2990 2990 outside stabs 3275 3235 J Ground clearance 250 270 K Width with stabilizers on ground 4865 5240 L Undercarriage length 5805 6230 M Body width including steps 3700 3700		with 6000 mm stick	14 300	14 300
without stick (at Hydraulic Cab Riser) 3550 3785 with boom and 6000 mm stick 3550 3785 with boom and 7420 mm stick 5096 4750 B Shipping length 12 160 12 160 with boom, without stick 12 126 12 155 with boom and 6000 mm stick 12 126 12 155 with boom and 7420 mm stick 11 780 11 970 C Machine length 5910 6230 D Tail swing radius 3055 3055 E Counterweight ground clearance 1470 1710 F Cab height 3400 3635 with FOG 3530 3765 with Hydraulic Cab Riser without FOG 5805 6045 with Hydraulic Cab Riser and FOG 5935 6175 G Wheel base 3000 3200 H Shipping width 2990 2990 outside tires 2950 3020 outside stabs 3275 3235 J Ground clearance 250 270 K Width with stabilizers on ground 4865		with 7420 mm stick	15 650	15 650
with boom and 6000 mm stick 3550 3785 with boom and 7420 mm stick 5096 4750 B Shipping length 12 160 12 160 with boom, without stick 12 126 12 155 with boom and 6000 mm stick 12 126 12 155 with boom and 7420 mm stick 11 780 11 970 C Machine length 5910 6230 D Tail swing radius 3055 3055 E Counterweight ground clearance 1470 1710 F Cab height 3400 3635 with FOG 3530 3765 with Hydraulic Cab Riser without FOG 5805 6045 with Hydraulic Cab Riser and FOG 5935 6175 G Wheel base 3000 3200 H Shipping width 2990 2990 outside tires 2950 3020 outside stabs 3275 3235 J Ground clearance 250 270 K Width with stabilizers on ground 4865 5240 L Undercarriage length 5805 <t< td=""><td>A</td><td>Shipping height</td><td></td><td></td></t<>	A	Shipping height		
with boom and 7420 mm stick 5096 4750 B Shipping length with boom, without stick with boom and 6000 mm stick 12 160 12 160 with boom and 6000 mm stick with boom and 7420 mm stick 11 780 11 970 C Machine length 5910 6230 D Tail swing radius 3055 3055 E Counterweight ground clearance 1470 1710 F Cab height with FOG 3530 3765 with Hydraulic Cab Riser without FOG 5805 6045 with Hydraulic Cab Riser and FOG 5935 6175 G Wheel base 3000 3200 H Shipping width 2990 2990 outside tires 2950 3020 outside stabs 3275 3235 J Ground clearance 250 270 K Width with stabilizers on ground 4865 5240 L Undercarriage length 5805 6230 M Body width including steps 3700 3700		without stick (at Hydraulic Cab Riser)	3550	3785
Shipping length with boom, without stick 12 160 12 160 with boom and 6000 mm stick 12 126 12 155 with boom and 7420 mm stick 11 780 11 970 17 970 17 970 17 970 17 970 17 970 17 970 17 970 17 970 17 970 17 970 17 970 17 970 17 970 17 970 17 970 17 970 17 970 17 970 17 970 17 970 17 970 17 970 17 970 17 970 17 970 17 970 17 970 17 970 17 970 17 970 17 970 17 970 17 970 17 970 17 970 17 970 17 970 17 970 17 970 17 970 17 970 17 970 17 970 17 970 17 970 17 970 17 970 17 970 17 970 17 970 17 970 17 970 17 970 17 970 17 970 17 970 17 970 17 970 17 970 17 970 17 970 17 970 17 970 17 970 17 970 17 970 17 970 17 970 17 970 17 970 17 970 17 970 17 970 17 970 17 970 17 970 17 970 17 970 17 970 17 970 17 970 17 970 17 970 17 970 17 970 17 970 17 970 17 970 17 970 17 970 17 970 17 970 17 970 17 970 17 970 17 970 17 970 17 970 17 970 17 970 17 970 17 970 17 970 17 970 17 970 17 970 17 970 17 970 17 970 17 970 17 970 17 970 17 970 17 970 17 970 17 970 17 970 17 970 17 970 17 970 17 970 17 970 17 970 17 970 17 970 17 970 17 970 17 970 17 970 17 970 17 970 17 970 17 970 17 970 17 970 17 970 17 970 17 970 17 970 17 970 17 970 17 970 17 970 17 970 17 970 17 970 17 970 17 970 17 970 17 970 17 970 17 970 17 970 17 970 17 970 17 970 17 970 17 970 17 970 17 970 17 970 17 970 17 970 17 970 17 970 17 970 17 970 17 970 17 970 17 970 17 970 17 970 17 970 17 970 17 970 17 970 17 970 17 970 17 970 17 970 17 970 17 970 17 970 17 970 17 970 17 970 17 970 17 970 17 970 17 970 17 970 17 970 17 970 17 970 17 970 17 970 17 970 17 970 17 970 17 970 17 970 17 970 17 970 17 970 17 970 17 970 17 970 17 970 17 970 17 9		with boom and 6000 mm stick	3550	3785
with boom, without stick 12 160 12 160 with boom and 6000 mm stick 12 126 12 155 with boom and 7420 mm stick 11 780 11 970 C Machine length 5910 6230 D Tail swing radius 3055 3055 E Counterweight ground clearance 1470 1710 F Cab height 3400 3635 with FOG 3530 3765 with Hydraulic Cab Riser without FOG 5805 6045 with Hydraulic Cab Riser and FOG 5935 6175 G Wheel base 3000 3200 H Shipping width 2990 2990 outside tires 2950 3020 outside stabs 3275 3235 J Ground clearance 250 270 K Width with stabilizers on ground 4865 5240 L Undercarriage length 5805 6230 M Body width including steps 3700 3700		with boom and 7420 mm stick	5096	4750
with boom and 6000 mm stick 12 126 12 155 with boom and 7420 mm stick 11 780 11 970 C Machine length 5910 6230 D Tail swing radius 3055 3055 E Counterweight ground clearance 1470 1710 F Cab height 3400 3635 with FOG 3530 3765 with Hydraulic Cab Riser without FOG 5805 6045 with Hydraulic Cab Riser and FOG 5935 6175 G Wheel base 3000 3200 H Shipping width 2990 2990 outside tires 2950 3020 outside stabs 3275 3235 J Ground clearance 250 270 K Width with stabilizers on ground 4865 5240 L Undercarriage length 5805 6230 M Body width 3700 3700	В	Shipping length		
with boom and 7420 mm stick 11 780 11 970 C Machine length 5910 6230 D Tail swing radius 3055 3055 E Counterweight ground clearance 1470 1710 F Cab height 3400 3635 with FOG 3530 3765 with Hydraulic Cab Riser without FOG 5805 6045 with Hydraulic Cab Riser and FOG 5935 6175 G Wheel base 3000 3200 H Shipping width 2990 2990 outside tires 2950 3020 outside stabs 3275 3235 J Ground clearance 250 270 K Width with stabilizers on ground 4865 5240 L Undercarriage length 5805 6230 M Body width including steps 3700 3700		with boom, without stick	12 160	12 160
C Machine length 5910 6230 D Tail swing radius 3055 3055 E Counterweight ground clearance 1470 1710 F Cab height 3400 3635 with FOG 3530 3765 with Hydraulic Cab Riser without FOG 5805 6045 with Hydraulic Cab Riser and FOG 5935 6175 G Wheel base 3000 3200 H Shipping width 2990 2990 outside tires 2950 3020 outside stabs 3275 3235 J Ground clearance 250 270 K Width with stabilizers on ground 4865 5240 L Undercarriage length 5805 6230 M Body width including steps 3700 3700		with boom and 6000 mm stick	12 126	12 155
D Tail swing radius 3055 3055 E Counterweight ground clearance 1470 1710 F Cab height with FOG with FOG with Hydraulic Cab Riser without FOG with Hydraulic Cab Riser and FOG 5805 6045 With Hydraulic Cab Riser and FOG 5935 6175 G Wheel base 3000 3200 H Shipping width outside tires 2990 2990 outside stabs 3275 3235 J Ground clearance 250 270 K Width with stabilizers on ground 4865 5240 L Undercarriage length 5805 6230 M Body width including steps 3700 3700		with boom and 7420 mm stick	11 780	11 970
E Counterweight ground clearance 1470 1710 F Cab height with FOG with Hydraulic Cab Riser without FOG with Hydraulic Cab Riser and FOG 5805 6045 With Hydraulic Cab Riser and FOG 5935 6175 G Wheel base 3000 3200 H Shipping width outside tires 2990 2990 outside stabs 3275 3235 J Ground clearance 250 270 K Width with stabilizers on ground 4865 5240 L Undercarriage length 5805 6230 M Body width including steps 3700 3700	C	Machine length	5910	6230
F Cab height with FOG 3400 3635 with FOG 3530 3765 with Hydraulic Cab Riser without FOG 5805 6045 with Hydraulic Cab Riser and FOG 5935 6175 G Wheel base 3000 3200 H Shipping width 2990 2990 outside tires 2950 3020 outside stabs 3275 3235 J Ground clearance 250 270 K Width with stabilizers on ground 4865 5240 L Undercarriage length 5805 6230 M Body width including steps 3700 3700	D	Tail swing radius	3055	3055
with FOG 3530 3765 with Hydraulic Cab Riser without FOG 5805 6045 with Hydraulic Cab Riser and FOG 5935 6175 G Wheel base 3000 3200 H Shipping width 2990 2990 outside tires 2950 3020 outside stabs 3275 3235 J Ground clearance 250 270 K Width with stabilizers on ground 4865 5240 L Undercarriage length 5805 6230 M Body width including steps 3700 3700	E	Counterweight ground clearance	1470	1710
with Hydraulic Cab Riser without FOG 5805 6045 with Hydraulic Cab Riser and FOG 5935 6175 G Wheel base 3000 3200 H Shipping width 2990 2990 outside tires 2950 3020 outside stabs 3275 3235 J Ground clearance 250 270 K Width with stabilizers on ground 4865 5240 L Undercarriage length 5805 6230 M Body width including steps 3700 3700	F	Cab height	3400	3635
with Hydraulic Cab Riser and FOG 5935 6175 G Wheel base 3000 3200 H Shipping width 2990 2990 outside tires 2950 3020 outside stabs 3275 3235 J Ground clearance 250 270 K Width with stabilizers on ground 4865 5240 L Undercarriage length 5805 6230 M Body width including steps 3700 3700		with FOG	3530	3765
G Wheel base 3000 3200 H Shipping width outside tires 2990 2990 outside stabs 3275 3235 J Ground clearance 250 270 K Width with stabilizers on ground 4865 5240 L Undercarriage length 5805 6230 M Body width including steps 3700 3700		with Hydraulic Cab Riser without FOG	5805	6045
H Shipping width outside tires 2990 2990 outside tires 2950 3020 outside stabs 3275 3235 J Ground clearance 250 270 K Width with stabilizers on ground 4865 5240 L Undercarriage length 5805 6230 M Body width including steps 3700 3700		with Hydraulic Cab Riser and FOG	5935	6175
outside tires 2950 3020 outside stabs 3275 3235 J Ground clearance 250 270 K Width with stabilizers on ground 4865 5240 L Undercarriage length 5805 6230 M Body width including steps 3700 3700	G	Wheel base	3000	3200
outside stabs 3275 3235 J Ground clearance 250 270 K Width with stabilizers on ground 4865 5240 L Undercarriage length 5805 6230 M Body width including steps 3700 3700	Н	Shipping width	2990	2990
J Ground clearance 250 270 K Width with stabilizers on ground 4865 5240 L Undercarriage length 5805 6230 M Body width including steps 3700 3700		outside tires	2950	3020
KWidth with stabilizers on ground48655240LUndercarriage length58056230MBody width including steps37003700		outside stabs	3275	3235
L Undercarriage length 5805 6230 M Body width including steps 3700 3700	J	Ground clearance	250	270
M Body width including steps 3700 3700	K	Width with stabilizers on ground	4865	5240
including steps 3700 3700	L	Undercarriage length	5805	6230
	M	Body width		
without steps 2950 2950		including steps	3700	3700
		without steps	2950	2950





M325C MH - Working Ranges

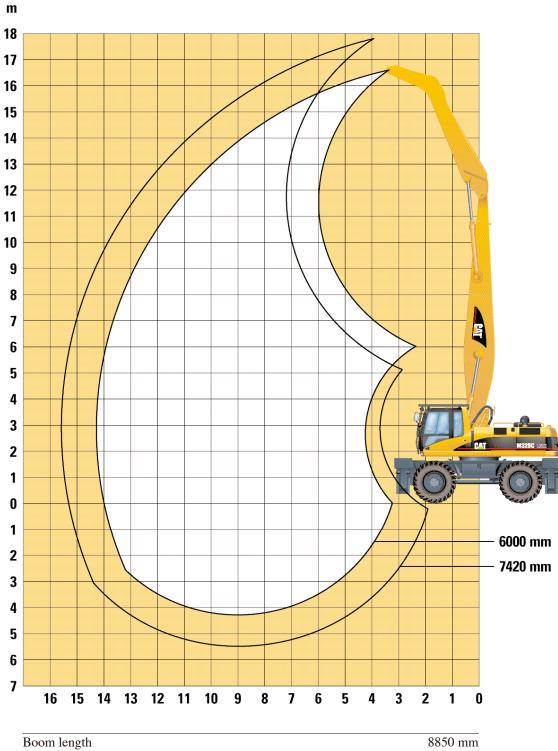
With 6000 mm and 7420 mm sticks.



Boom length	8850 mm
Stick length	6000 mm
Maximum reach	14 330 mm
Maximum height	15 980 mm
Maximum depth	5000 mm
Stick length	7420 mm
Maximum reach	15 650 mm
Maximum height	17 140 mm
Maximum depth	6400 mm

M325C LMH - Working Ranges

With 6000 mm and 7420 mm sticks.



Boom length	8850 mm
Stick length	6000 mm
Maximum reach	14 330 mm
Maximum height	16 600 mm
Maximum depth	4100 mm
Stick length	7420 mm
Maximum reach	15 650 mm
Maximum height	17 800 mm
Maximum depth	5500 mm

M325C MH - Lift Capacities

With 6000 mm and 7420 mm sticks. All weights are in kg.

 $\textbf{Boom:} \ 8850 \ mm - \textbf{Stick:} \ 6000 \ mm - \textbf{Maximum Reach / Height / Depth:} \ 14\ 330\ /\ 15\ 980\ /\ 5000 \ mm$

✓ Undercarriage		3.0) m	4.5 m		6.0) m	7.5	im	9.0	m	10.5	5 m	12.0) m	13.	5 m	15.0 m				
<u> </u>	configuration		æ	Į,			æ					Ø.										m
15.0 m	Stabilizers up Stabilizers down					*5710 *5900	*5710 *5900													*5090 *4990	*5090 *4990	6.48 6.74
13.5 m	Stabilizers up Stabilizers down					*7050 *7120	*7050 *7120	*5980 *6100	5400 *6100	*4330	*4330									*4300 *4250	3980 *4250	8.87 9.04
12.0 m	Stabilizers up Stabilizers down							*7030 *7110	5530 *7110	5210 *6060	4040 *6060	3920 *4180	2990 *4180							3910 *3900	2980 *3900	10.52 10.65
10.5 m	Stabilizers up Stabilizers down							7080 *7430	5540 *7430	5240 *6640	4070 *6640	4000 *5790	3060 *5790							3220 *3700	2420 *3700	11.75 11.85
9.0 m	Stabilizers up Stabilizers down					*8700 *8730	7770 *8730	6970 *7570	5430 *7570	5180 *6710	4010 *6710	3980 *6030	3050 *6030	3120 *5080	2340 4970					2790 *3600	2070 *3600	12.68 12.75
7.5 m	Stabilizers up Stabilizers down					*9190 *9240	7460 *9240	6760 *7870	5230 *7870	5040 *6880	3880 *6880	3900 *6110	2970 *6110	3090 *5460	2310 4930					2500 *3560	1830 *3560	13.38 13.43
6.0 m	Stabilizers up Stabilizers down			*12300 *12710	10900 *12710	9140 *9990	6970 *9990	6450 *8280	4940 *8280	4840 *7100	3690 *7100	3780 *6220	2850 6010	3020 *5500	2240 4860	2440 *4640	1770 4000			2310 *3570	1670 *3570	13.88 13.92
4.5 m	Stabilizers up Stabilizers down			13180 *14430	9620 *14430	8460 *10820	6340 *10820	6060 *8720	4570 *8720	4610 *7330	3460 *7330	3630 *6320	2710 5840	2930 *5510	2150 4760	2390 *4790	1730 3950			2180 *3630	1560 3630	14.20 14.22
3.0 m	Stabilizers up Stabilizers down			*8900 *7820	8220 *7820	7730 *11440	5660 *11440	5650 *9050	4180 *9050	4350 *7490	3220 7130	3470 *6360	2550 5670	2820 *5480	2050 4650	2330 *4690	1670 3890			2100 *3740	1490 3530	14.36 14.37
1.5 m	Stabilizers up Stabilizers down			*4020 *3920	*4020 *3920	7130 *11560	5100 *11560	5290 *9120	3840 8970	4120 *7490	3000 6880	3320 *6300	2410 5510	2730 *5360	1960 4540	2280 *4490	1620 3830			2070 *3910	1460 3500	14.36 14.35
0.0 m	Stabilizers up Stabilizers down			*3720 *3750	*3720 *3750	6740 *8830	4740 *8830	5020 *8840	3580 8670	3940 *7270	2830 6680	3190 *6080	2290 5380	2650 *5100	1880 4460	2240 *4150	1580 3790			2080 *3630	1460 3540	14.20 14.18
-1.5 m	Stabilizers up Stabilizers down			*4240 *4300	*4240 *4300	6550 *7950	4560 *7950	4850 *8180	3430 *8180	3820 *6780	2710 6550	3110 *5640	2210 5290	2600 *4650	1830 4410	2220 *3590	1560 *3590			2140 *3280	1500 *3280	13.87 13.84
-3.0 m	Stabilizers up Stabilizers down			*4970	*4970	6510 *8120	4520 *8120	4790 *7130	3360 *7130	3760 *5970	2650 *5970	3070 *4940	2170 *4940	2580 *3930	1820 *3930					2260	1590	13.37
-4.5 m	Stabilizers up Stabilizers down							4800 *5690	3380 *5690	3760 *4820	2660 *4820	3080 *3900	2180 *3900									

Boom: 8850 mm - Stick: 7420 mm - Maximum Reach / Height / Depth: 15.650 / 17.140 / 6400 mm

	Undercarriage		m	4.	5 m	6.0 m			m	9.0	m	10.5	5 m	12.0) m	13.5	5 m	15.0 m				
<u></u>	configuration	Ø.	GP-		G-	J.	æ	Į,			æ		æ		æ	Į,				Ø,		m
16.5 m	Stabilizers up Stabilizers down					*4770 *4920	*4770 *4920													*4350 *4240	*4350 *4240	6.43 6.73
15.0 m	Stabilizers up Stabilizers down							*4960 *5050	*4960 *5050	*3660 *3830	*3660 *3830									*3540 *3500	*3540 *3500	9.09 9.28
13.5 m	Stabilizers up Stabilizers down							*5670 *5720	*5670 *5720	*4910 *4980	4230 *4980	*3690 *3810	3130 *3810							*3170 *3140	2870 *3140	10.92 11.06
12.0 m	Stabilizers up Stabilizers down									5500 *5620	4320 *5620	4180 *4830	3230 *4830	3220 *3490	2430 *3490					*2950 *2940	2290 *2940	12.29 12.40
10.5 m	Stabilizers up Stabilizers down									5510 *6030	4320 *6030	4200 *5520	3250 *5520	3270 *4510	2480 *4510					2600 *2810	1920 *2810	13.36 13.44
9.0 m	Stabilizers up Stabilizers down							*6750 *6770	5790 *6770	5430 *6120	4250 *6120	4160 *5570	3210 *5570	3250 *5100	2470 *5100	2570 *3840	1900 *3840			2300 *2750	1670 *2750	14.18 14.25
7.5 m	Stabilizers up Stabilizers down							*7040 *7080	5590 *7080	5290 *6310	4110 *6310	4060 *5680	3120 *5680	3190 *5150	2410 5060	2540 *4640	1870 4120			2090 *2720	1490 *2720	14.81 14.86
6.0 m	Stabilizers up Stabilizers down					*8170 *8320	7590 *8320	6830 *7520	5290 *7520	5070 *6570	3900 *6570	3920 *5830	2980 *5830	3100 *5230	2320 4950	2490 *4700	1820 4060	2010 *3290	1420 *3290	1930 *2730	1360 *2730	15.26 15.30
4.5 m	Stabilizers up Stabilizers down			*10040 *10630	*10040 *10630	9130 *9740	6950 *9740	6420 *8050	4900 *8050	4810 *6870	3650 *6870	3740 *6000	2810 5980	2980 *5300	2200 4830	2410 *4710	1750 3980	1970 *3870	1390 3330	1830 *2760	1270 *2760	15.56 15.58
3.0 m	Stabilizers up Stabilizers down			12940 *14310	9390 *14310	8310 *10660	6180 *10660	5940 *8540	4450 *8540	4510 *7150	3360 *7150	3540 *6140	2620 5760	2850 *5350	2080 4680	2330 *4690	1660 3890	1920 4020	1340 3280	1760 *2840	1210 *2840	15.70 15.71
1.5 m	Stabilizers up Stabilizers down			*9510 *8580	7950 *8580	7510 *11250	5440 *11250	5480 *8870	4010 *8870	4210 *7310	3080 6990	3350 *6200	2430 5550	2720 *5340	1950 4550	2240 *4610	1580 3800	1870 *3890	1290 3230	1730 *2940	1180 *2940	15.70 15.69
0.0 m	Stabilizers up Stabilizers down	*2000 *2040	*2000 *2040	*5070 *4970	*5070 *4970	6890 *11310	4870 *11310	5090 *8910	3640 8770	3960 *7300	2840 6710	3180 *6130	2270 5370	2600 *5220	1840 4420	2170 *4430	1510 3720	1830 *3630	1250 3190	1730 *3090	1170 3030	15.55 15.53
-1.5 m	Stabilizers up Stabilizers down	*2520 *2570	*2520 *2570	*4560 *4560	*4560 *4560	6500 *9320	4510 *9320	4810 *8600	3380 8460	3760 *7060	2650 6500	3040 *5900	2130 5230	2510 *4960	1750 4330	2110 *4120	1450 3660	1810 *3190	1230 3160	1770 *3020	1200 *3020	15.26 15.22
-3.0 m	Stabilizers up Stabilizers down	*3130 *3190	*3130 *3190	*4760 *4790	*4760 *4790	6310 *8270	4320 *8270	4650 *7920	3220 *7920	3640 *6540	2530 6370	2950 *5450	2050 5130	2450 *4510	1690 4270	2080 *3620	1420 *3620			1840 *2700	1250 *2700	14.80 14.75
-4.5 m	Stabilizers up Stabilizers down			*5190 *5230	*5190 *5230	6250 *8230	4270 *8230	4580 *6870	3160 *6870	3580 *5720	2470 *5720	2910 *4730	2010 *4730	2430 *3810	1670 *3810	2090 *2810	1430 *2810					
-6.0 m	Stabilizers up Stabilizers down							4600 *5410	3180 *5410	3580 *4540	2480 *4540	2920 *3680	2020 *3680									

M325C LMH - Lift Capacities

With 6000 mm and 7420 mm sticks. All weights are in kg.

Boom: $8850 \text{ mm} - \text{Stick: } 6000 \text{ mm} - \text{Maximum Reach / Height / Depth: } 14\,330\,/\,16\,600\,/\,4100 \text{ mm}$

. ***	undercarriage		3.0 m 4.5 m		6.0	6.0 m 7.5 m			9.0 m		10.	5 m	12.0) m	13.	5 m	15.0 m					
<u> </u>	configuration		æ	Į,		Į.	₽		G-	Į,	æ	Į,		E.		Į,		Į.	æ	l 🗓		m
16.5 m	Stabilizers up Stabilizers down																			*7910	*7910	3.69
15.0 m	Stabilizers up Stabilizers down					*7120 *7450	*7120 *7450													*5930 *5730	*5930 *5730	6.87 7.33
13.5 m	Stabilizers up Stabilizers down					*8460 *8600	*8460 *8600	*7300 *7540	*7300 *7540	*5330 *5790	*5330 *5790									*5110 *5020	*5110 *5020	9.12 9.43
12.0 m	Stabilizers up Stabilizers down					*9160 *9260	*9160 *9260	*8440 *8570	7460 *8570	7110 *7470	5530 *7470	*5120 *5520	4210 *5520							*4700 *4650	4060 *4650	10.70 10.92
10.5 m	Stabilizers up Stabilizers down					*9760 *9800	*9760 *9800	*8570 *8590	7440 *8590	7120 *7690	5550 *7690	5520 *6980	4260 *6980	*4580	*4580					4430 *4460	3380 *4460	11.87 12.05
9.0 m	Stabilizers up Stabilizers down					*10080 *10170	*10080 *10170	*8760 *8810	7310 *8810	7040 *7810	5470 *7810	5480 *7010	4230 *7010	4370 *6340	3330 *6340					3900 *4360	2950 *4360	12.77 12.90
7.5 m	Stabilizers up Stabilizers down			*11340 *11720	*11340 *11720	*10710 *10850	9990 *10850	*9130 *9210	7070 *9210	6880 *8030	5310 *8030	5390 *7120	4140 *7120	4320 *6370	3290 *6370	*4420	*4420			3550 *4340	2660 *4340	13.43 13.53
6.0 m	Stabilizers up Stabilizers down	*13110 15300	*13110 15300	*14790 *15140	14660 *15140	*11610 *11780	9410 *11780	8790 *9720	6730 *9720	6650 *8310	5100 *8310	5240 *7260	4000 *7260	4240 *6410	3210 *6410	3490 *5630	2610 5480			3310 *4370	2460 *4370	13.91 13.97
4.5 m	Stabilizers up Stabilizers down			*16850 *17170	13160 *17170	11640 *12760	8690 *12760	8350 *10230	6310 *10230	6380 *8570	4840 *8570	5070 *7370	3840 *7370	4140 *6420	3110 *6420	3430 *5570	2550 5420			3160 *4470	2330 *4470	14.20 14.24
3.0 m	Stabilizers up Stabilizers down			*8750 *7280	*8750 *7280	10830 *13400	7940 *13400	7890 *10570	5890 *10570	6100 *8730	4580 *8730	4890 *7410	3670 *7410	4020 *6370	3000 6360	3370 *5430	2490 5350			3070 *4620	2260 *4620	14.33 14.34
1.5 m	Stabilizers up Stabilizers down			*4760 *4630	*4760 *4630	10180 *13370	7340 *13370	7500 *10580	5520 *10580	5850 *8690	4340 *8690	4730 *7310	3510 *7310	3920 *6200	2900 *6200	3310 *5180	2430 *5180			3040 *4550	2230 *4550	14.31 14.29
0.0 m	Stabilizers up Stabilizers down			*4670 *4760	*4670 *4760	9780 *10380	6980 *10380	7220 *10170	5250 *10170	5660 *8370	4150 *8370	4600 *7000	3390 *7000	3840 *5860	2820 *5860	3260 *4740	2390 *4740			3070 *4220	2250 *4220	14.12 14.07
-1.5 m	Stabilizers up Stabilizers down			*5370 *5530	*5370 *5530	9600 *9760	6810 *9760	7050 *9300	5100 *9300	5530 *7730	4030 *7730	4510 *6430	3300 *6430	3780 *5280	2770 *5280	3250 *4000	2370 *4000			3170 *3800	2320 *3800	13.76 13.68
-3.0 m	Stabilizers up Stabilizers down					9570 *9340	6780 *9340	6990 *7990	5040 *7990	5480 *6710	3980 *6710	4480 *5540	3270 *5540	3770 *4360	2760 *4360							

Boom: 8850 mm - Stick: 7420 mm - Maximum Reach / Height / Depth: 15.650 / 17.800 / 5500 mm

. **	Undercarriage	3.0	m	4.5	m	6.0	m	7.5	m	9.0	m	10.5	5 m	12.0) m	13.5	ō m	15.0 m			- P	
<u> </u>	configuration		æ	Ø,	æ		æ	Ø,	₽	J.	æ	4	æ	4	æ			Ø,		Į,	Œ	m
16.5 m	Stabilizers up Stabilizers down					*5940 *6200	*5940 *6200													*5030 *4830	*5030 *4830	6.86 7.37
15.0 m	Stabilizers up Stabilizers down							*6030 *6190	*6030 *6190	*4660 *4970	*4660 *4970									*4200 *4110	*4200 *4110	9.36 9.70
13.5 m	Stabilizers up Stabilizers down							*6780 *6870	*6780 *6870	*5940 *6090	5750 *6090	*4620 *4860	4360 *4860							*3790 *3740	*3790 *3740	11.11 11.36
12.0 m	Stabilizers up Stabilizers down							*7240 *7310	*7240 *7310	*6680 *6780	5830 *6780	5720 *5910	4450 *5910	*4230 *4470	3440 *4470					*3560 *3530	3190 *3530	12.43 12.63
10.5 m	Stabilizers up Stabilizers down							*7620 *7640	*7620 *7640	*6960 *6970	5810 *6970	5730 *6400	4460 *6400	4530 *5550	3480 *5550	*3610	*3610			*3420 *3410	2740 *3410	13.46 13.61
9.0 m	Stabilizers up Stabilizers down							*7810 *7860	7710 *7860	*7070 *7110	5720 *7110	5670 *6480	4400 *6480	4500 *5930	3460 *5930	3630 *4790	2740 *4790			3260 *3340	2430 *3340	14.25 14.37
7.5 m	Stabilizers up Stabilizers down					*8690	*8690	*8190 *8270	7470 *8270	7150 *7360	5560 *7360	5550 *6620	4290 *6620	4430 *6000	3380 *6000	3590 *5450	2700 *5450			2990 *3320	2210 *3320	14.85 14.94
6.0 m	Stabilizers up Stabilizers down					*9950 *10380	*9950 *10380	*8730 *8830	7110 *8830	6900 *7690	5320 *7690	5380 *6810	4130 *6810	4320 *6100	3280 *6100	3530 *5470	2640 *5470	2910 *4080	2140 *4080	2810 *3340	2050 *3340	15.28 15.33
4.5 m	Stabilizers up Stabilizers down			*13160 *14910	*13160 *14910	*11330 *11530	9350 *11530	8730 *9460	6660 *9460	6590 *8050	5030 *8050	5180 7010	3930 7010	4190 6190	3150 6190	3440 5480	2560 5440	2870 4710	2090 4600	2680 3400	1950 3400	15.55 15.58
3.0 m	Stabilizers up Stabilizers down			*16700 *17010	12860 *17010	11440 *12570	8480 *12570	8200 *10030	6160 *10030	6260 8360	4710 8360	4960 7160	3720 7160	4040 6230	3010 6230	3350 5450	2470 5340	2810 4690	2040 4540	2610 3510	1880 3510	15.67 15.67
1.5 m	Stabilizers up Stabilizers down			*9780 8470	*9780 8470	10560 *13150	7680 *13150	7680 *10350	5680 *10350	5930 8520	4400 8520	4750 7210	3520 7210	3900 6200	2870 6200	3250 5340	2380 5240	2760 4490	1990 4480	2580 3650	1850 3650	15.64 15.62
0.0 m	Stabilizers up Stabilizers down	*2580 2680	*2580 2680	*6030 5860	*6030 5860	9900 *13080	7070 *13080	7270 *10320	5290 *10320	5660 8460	4140 8460	4560 7100	3340 7100	3770 6040	2750 6040	3170 5110	2300 5110	2710 4150	1940 4150	2590 3810	1850 3810	15.47 15.43
-1.5 m	Stabilizers up Stabilizers down	*3250 3380	*3250 3380	*5640 5660	*5640 5660	9500 *10950	6700 *10950	6980 9880	5010 9880	5450 8120	3950 8120	4420 6780	3200 6780	3670 5700	2660 5700	3110 4710	2240 4710	2690 3580	1920 3580	2650 3510	1900 3510	15.15 15.08
-3.0 m	Stabilizers up Stabilizers down			*5950 6040	*5950 6040	9300 *10090	6530 *10090	6810 9000	4860 9000	5320 7450	3820 7450	4320 6200	3110 6200	3610 5120	2600 5120	3080 4060	2210 4060			2770 3130	1990 3130	14.66 14.56
-4.5 m	Stabilizers up Stabilizers down					9260 9150	6490 9150	6750 7680	4800 7680	5260 6410	3770 6410	4290 5290	3080 5290	3600 4220	2580 4220							

 $[\]ensuremath{^{*}}$ Limited by hydraulic rather than tipping load.

Standard Equipment

Standard equipment may vary. Consult your Caterpillar dealer for specifics.

Operator station

Adjustable pilot operated joystick type (wrist lever) controls with integral electrical switches for operation of the grapple rotate and magnet lift/drop

Air conditioner with auto climate control, heater and defroster

Ashtray with cigarette lighter

Beverage holder

Coat hook

Floor mat, washable

Intermittent, parallel windshield wiper, including washer

Instrument panel and gages

Interior lighting

Literature compartment

Low fuel indicator light

Neutral lock for all controls.

Left armrest activated

Openable two-piece front windshield

Parking brake

Radio mounting (loudspeakers, antenna)

Polycarbonate windows except laminated glass in retractable front windshield/tempered glass in removable lower windshield and sliding upper door window

Polycarbonate skylight, non opening

Storage compartment suitable for a lunch box

Sunscreen for front windshield and skylight

Positive filtered ventilation, variable speed blower

Pre-Start monitoring system (alert if there is a shortage of hydraulic oil, engine oil and engine coolant)

Suspension seat with adjustable and tiltable arm rests, lumbar support, adjustable and retractable seat belt

Language display Multipro

Clock with 10 days back-up battery

Filter/fluid change information

Gages for fuel level, engine coolant temperature and hydraulic oil temperature

Headlights indicator

Indicator for engine dial setting

Pre-start level check for hydraulic oil, engine oil

and coolant

Warning messages

Working hour information

Undercarriage

Creeper speed

Exclusive 3 position transmission braking controls

Four solid tires

M325C MH - 12.00-20 (dual)

M325C LMH - 16.00-25 (single)

Four wheel hydrostatic drive with on-the-go shifting

Four independent or simultaneously controlled hydraulic stabilizers with single axis float pad

Fully hydraulic braking system

Internal oil disk brakes

Lockable oscillating axle

Toolbox, left hand

Two wheel steer

Two speed hydrostatic transmission

Wide steps on both sides

Engine

Automatic engine speed control with manual return to idle (not functional when hydraulic generator is in operation)

Automatic starting aid

Cat 3126B ATAAC diesel engine, turbocharged

with air-to-air aftercooler

24-volt electric starting and air intake heater

Full hydraulic steering with emergency steering capability

High ambient cooling

Muffler

Side by side radiator/oil cooler

Water separator

Electrical

Alternator, 65A

Base machine light (frame)

Cat Electronic Machine Controller

Horn

Lights, cab mounted

Other standard equipment

2400 mm hydraulically adjustable cab riser

Automatic swing brake

Door locks and caps lock and Caterpillar one key

security system

Fine swing control

Heavy duty upperframe with bottom guards

Material Handling counterweight

Mirrors, frame and cab

Travel alarm

Medium Pressure control

Optional Equipment

Optional equipment may vary. Consult your Caterpillar dealer for specifics.

Operator station

Cover for the storage compartment, suitable for a lunch box Falling object guard

Fixed one-piece front windshield

Headrest

Seat with air suspension, including horizontal suspension and seat heating

Starting aid, cold weather

Visor, rain protection, polycarbonate

Electrical

Radio

Rotating beacon

Power supply, 12V-7A

Working lights, cab mounted (front and rear)

Material Handling front parts

Stick 6000 mm

Undercarriage

Optional tires air/pneumatic:

M325C MH - Nokia 11.00-20 16PR (dual)

M325C LMH – Michelin 23.5-R25 (single)

Hydraulics

Lowering control devices for boom Lowering control devices for stick

Other equipments

Antifreeze

Cat machine security system (MSS)

Second Tool box

Generator set

M325C MH and 325C LMH Wheeled Material Handlers

www.CAT.com

© 2004 Caterpillar All rights reserved

Materials and specifications are subject to change without notice. Featured machines in photos may include additional equipment. See your Caterpillar dealer for available options.

